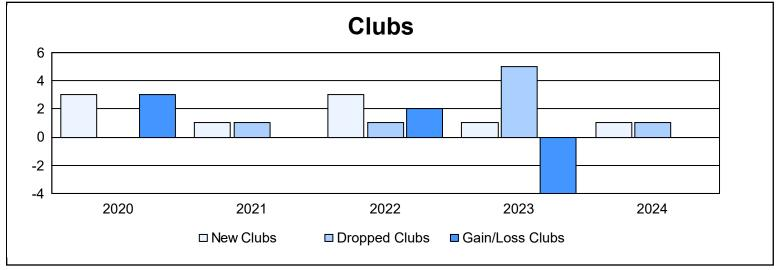
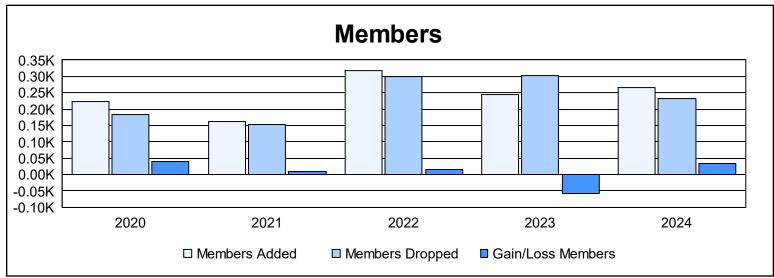
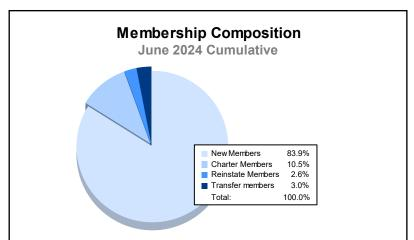
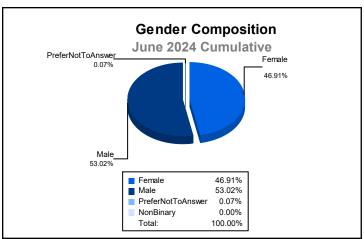
District LD 1 As of June 2024 Cumulative

Year	New Clubs	Dropped Clubs	Gain/ Loss Clubs	New Members	Charter Members	Reinstate Members	Transfer Members	Total Member Added	Total Members Dropped	Gain/ Loss Members
2019-2020	3	0	3	137	79	5	3	224	183	41
2020-2021	1	1	0	132	26	4	1	163	154	9
2021-2022	3	1	2	206	100	2	9	317	300	17
2022-2023	1	5	-4	193	38	7	6	244	302	-58
2023-2024	1	1	0	224	28	7	8	267	233	34
Average	2	2	0	178	54	5	5	243	234	9









MBR0065 Page 2 of 2 8/14/2024 5:23:13PM